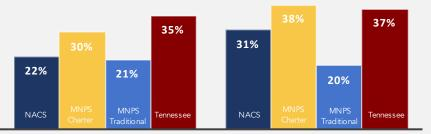
## Nashville Academy of Computer Science

YEAR FOUNDED: 2014 | GRADE LEVELS: 5-8

## **ACADEMICS**

### **Achievement Scores**

Percentage of students "On Track or Mastered" on a 100% Scale




**READING: TNREADY RESULTS** 

MATH: TNREADY RESULTS

#### **Growth Scores**

Student annual academic growth on a scale of 1-5, with 5 representing the highest growth category



# CULTURE STUDENTS

% of Students Chronically Absent
% of Students Suspended Annually
Student Attrition

NACS	MNPS Charter	MNPS Traditional
21%	12%	16%
25%	12%	8%
19%	12%	16%

## **TEACHERS**

	NACS	MNPS Charter	MNPS Traditional
wo-year Retention	61%	71%	73%

301

## **ENROLLMENT & DEMOGRAPHICS**

NACS

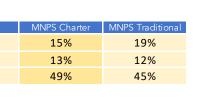
21%

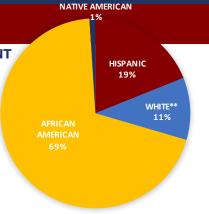
62%

**2018-2019 ENROLLMENT:** 

EN

ENROLLMENT BY RACE





**ENGLISH LANGUAGE LEARNERS** 

**ECONOMICALLY DISADVANTAGED** 

STUDENTS WITH DISABILITIES