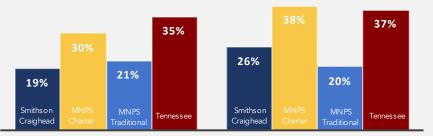
Smithson Craighead Academy

YEAR FOUNDED: 2003 | GRADE LEVELS: K-4

ACADEMICS

Achievement Scores

Percentage of students "On Track or Mastered" on a 100% Scale




READING: TNREADY RESULTS

MATH: TNREADY RESULTS

Growth Scores

Student annual academic growth on a scale of 1-5, with 5 representing the highest growth category



CULTURE

% of Students Chronically Absent % of Students Suspended Annually Student Attrition

Smithson Craighead	MNPS Charter	MNPS Traditional
15%	12%	16%
2%	12%	8%
8%	12%	16%

STUDENTS

TEACHERS

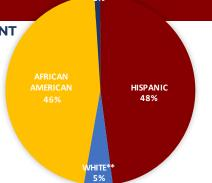
	Smithson Craighead	MNPS Charter	MNPS Traditional
wo-year Retention	90%	71%	73%

183

ENROLLMENT & DEMOGRAPHICS

2018-2019 ENROLLMENT:

ENROLLMENT BY RACE



HAWAIIN PACIFIC ISLANDER

	Smithson Craighead	MNPS Charter	MNPS Traditional
ENGLISH LANGUAGE LEARNERS	28%	15%	19%
STUDENTS WITH DISABILITIES	18%	13%	12%
ECONOMICALLY DISADVANTAGED	57%	49%	45%