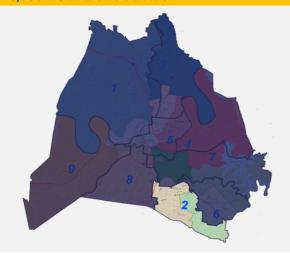
District 2: South Nashville

8,893 TOTAL STUDENTS

Students in Traditional Schools: 86% | Charter Schools: 14%



Elementary Schools

Crive Hall Elementary School; Cole Elementary School; Granberry Elementary School; Haywood Elementary School; Shayne Elementary School; Tusculum Elementary School

Middle Schools

McMurrary Middle School; Oliver Middle School; Valor Flagship Academy (Charter); Valor Voyager Academy (Charter)

High Schools

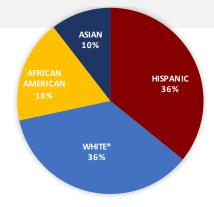
John Overton High School

Summary of Academic & Demographic Data

- One of the most racially and ethnically diverse districts in MNPS with no racial majority
- Has the second-highest percentage of English Language Learners in MNPS
- Has the second-highest academic achievement in MNPS
- Charter schools in this district have the highest academic achievement in MNPS
- Has the lowest student suspension rate in MNPS

Student Demographics

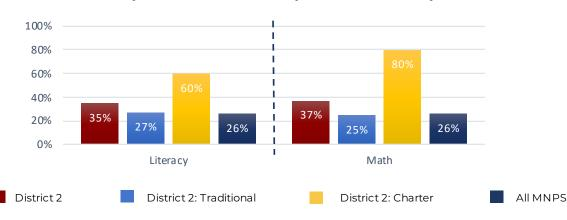
*White often includes Middle Eastern and North African (MENA)



	District 2	District 2: Traditional Schools	District 2: Charter Schools	All MNPS
ENGLISH LANGUAGE LEARNERS %	29%	32%	10%	17%
STUDENTS WITH DISABILITIES %	10%	10%	12%	13%
ECONOMICALLY DISADVANTAGED %	39%	40%	32%	44%

Achievement Scores

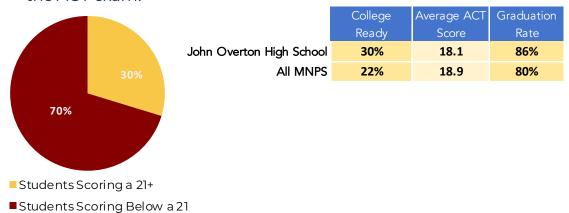
Percentage of Students Considered "On Track" or "Mastered" on TNReady Scale of 1-100% for Elementary and Middle Schools Only

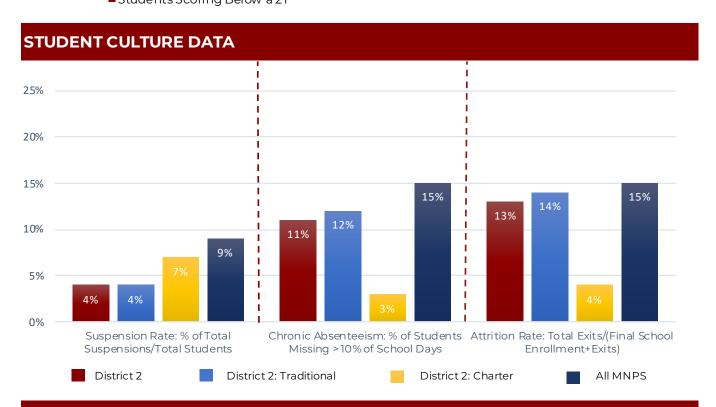


2018-2019 MNPS SCHOOL BOARD DISTRICT PROFILE: DISTRICT 2

COLLEGE READINESS | High School ACT Data

Students are considered "College Ready" if they score a 21 or above on the ACT exam.





TEACHER DATA

Teacher Annual Retention (2-year average)

District 2	MNPS Traditional Schools	
79%	73%	

For additional information on District 2, visit https://www.mnps.org/district-2