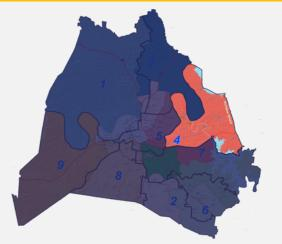
District 4: Central & East Nashville

9,208 TOTAL STUDENTS



Students in Traditional Schools: 96% | Charter Schools: 4%

Elementary Schools

Andrew Jackson Elementary School; DodsonElementary School; DuPont Elementary School; Hermitage Elementary School; Hickman Elementary School; McGavock Elementary School; Pennington Elementary School; Ruby Major Elementary School; Stanford Elementary School; Tulip Grove Elementary School

Middle Schools

Student Demographics

*White often includes Middle Eastern

and North African (MENA)

Donelson Middle School; DuPont Hadley Middle School; DuPont Tyler Middle School; Margaret Allen Middle School; Strive Collegiate Academy (Charter); Two Rivers Middle School

Non-Traditional Schools Not Included in This Report

The Academy at Opry Mills



- One of the most racially and ٠ ethnically diverse districts in MNPS with no racial majority
- Has the third-highest percentage of Students with Disabilities in MNPS
- Has the third-highest College Ready rate in MNPS

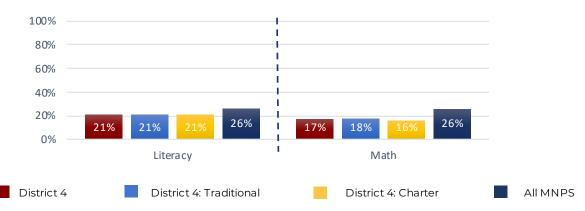
	HISPANIC 19%
AFRICAN AMERICAN 39%	
	WHITE* 39%

SIAN

	District 4	District 4: Traditional Schools	District 4: Charter Schools	AII MNPS
ENGLISH LANGUAGE LEARNERS %	10%	10%	8%	17%
STUDENTS WITH DISABILITIES %	15%	16%	12%	13%
ECONOMICALLY DISADVANTAGED %	43%	43%	31%	44%

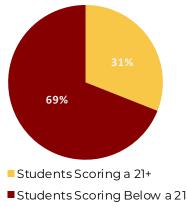
Achievement Scores

Percentage of Students Considered "On Track" or "Mastered" on TNReady Scale of 1-100% for Elementary and Middle Schools Only



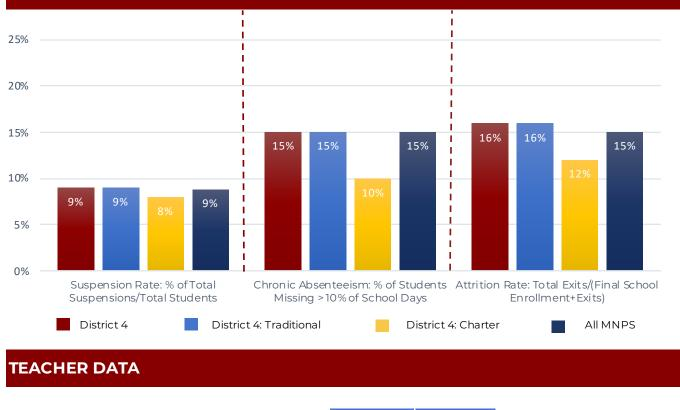
COLLEGE READINESS | High School ACT Data

Students are considered "College Ready" if they score a 21 or above on the ACT exam.



	College	Average ACT	Graduation
	Ready	Score	Rate
McGavock High School	31%	17.9	79%
All MNPS	22%	18.9	80%

STUDENT CULTURE DATA



Teacher Annual Retention (2-year average)

District 4Mix13 Hadricola78%73%

For additional information on District 4, visit https://www.mnps.org/district-4

Data Notes: "All MNPS" includes charter and district-managed schools.