Intrepid College Prep Charter School

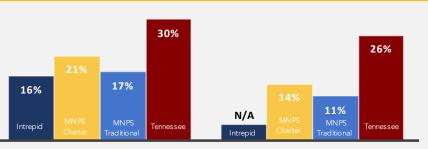
YEAR FOUNDED: 2013 | GRADE LEVELS: 5-12

ACADEMICS

(2020-2021)

Achievement Scores

Percentage of students "On Track or Mastered" on a 100% Scale




READING: TNREADY RESULTS

MATH: TNREADY RESULTS

Growth Scores

Student annual academic growth on a scale of 1-5, with 5 representing the highest growth category



College Readiness

	Intrepia	MINPS Charter	MINPS Traditional	Tennessee
Graduation Rate	79%	90%	79%	89%
ACT Composite Avg	21	18.1	17.4	19.1
% Ready Graduate	N/A	51%	22%	41%

CULTURE

% of Students Chronically Absent % of Students Suspended Annually Student Attrition*

STUDENTS

Intrepia	MINPS Charter	IVINPS Traditional
9%	23%	32%
11%	7%	6%
12%	11%	15%

TEACHERS

Two-year Retention*

Intrepid	MNPS Charter	MNPS Traditional
65%	72%	74%

ENROLLMENT & DEMOGRAPHICS

Explore

51%

10%

34%

898

MNPS Charter

29%

12%

45%

2020-2021 ENROLLMENT:

ENGLISH LANGUAGE LEARNERS

ECONOMICALLY DISADVANTAGED

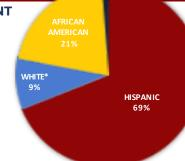
STUDENTS WITH DISABILITIES

ENROLLMENT BY RACE

MNPS Traditional 28%

13%

42%



OTHER

All Data sourced from TNDOE website or MNPS Warehouse. N/A – Data masked for student privacy reasons. *Updated data not available for attrition and teacher retention. See Data Notes.